Small Solar Simulator Workstations SL series



Features

- Complete Design
- Up to Class AAA Specification
- Touchscreen Power Supply Interface Included
- Lamp Life Timer
- Turn Key Operation
- Electronic Shutter Included
- Adjustable-height Sample Stage
- Multiple Optional Accessories

Applications

- Photovoltaic Testing
- Environmental Testing
- Display Inspection

1450 Global Drive, London, Ontario Canada, N6N 1R3 Phone: 519 644 0135 / Fax: 519 644 0136 Email: sales@sciencetech-inc.com www.sciencetech-inc.com



I. Overview

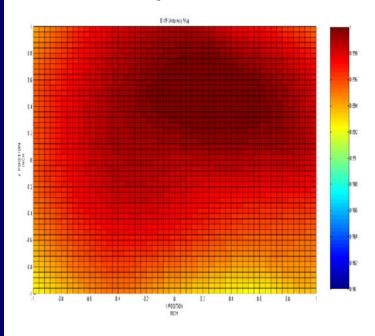
Sciencetech offers complete bench-top solar simulator systems in the SL series lens-based designs. SL series solar simulators can produce I Sun or more (with an AM filter) and are available in Class A or B uniformity. The target size varies by model number.

The SL series solar simulators provide an AMI.5G match and is an excellent choice when collimation and significant UV light are not needed.


The SL series solar simulators feature a convenient benchtop configuration with included automatic shutter, beam turner for vertical beam orientation, and 2-position filter holder. The system includes RS232 controllability and software for exposure control.

Air mass filters are available and sold separately.

Non Uniformity of SL50A over 50 mm by 50 mm Area









accessories

2. Specifications

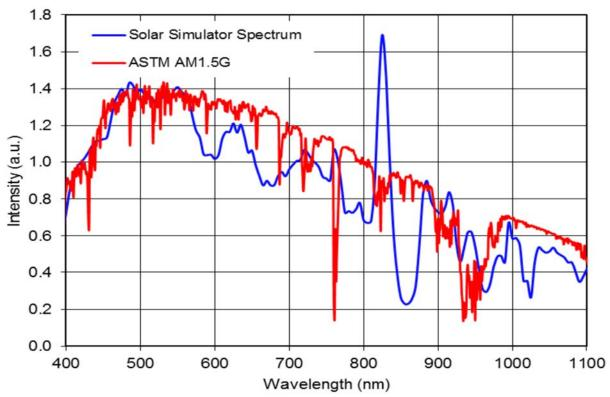
| Model | SL-38A-WS | SL-50A-WS | SL-60A-WS |
|---|--|--------------|-----------|
| Part Number | 166-9023 | 166-9024 | 166-9025 |
| Uniformity | < 2% | < 2% | <5% |
| Uniformity Classification† | Α | Α | Α |
| Spectral Match Classification† | A (AM0 not available) | | |
| Spectral Range (nm)* | 350-1400 | | |
| Temporal Stability Classification† | Α | | |
| Target Size (mm) | 38 × 38 | 50 × 50 | 60 × 60 |
| Target Size - Class B Uniformity (mm) | 50 × 40 | 70 × 60 | 80 × 70 |
| Working Distance (mm) | >250mm | >250mm | >300mm |
| Collimation | 8 degree half angle | | |
| Power Level at Target (AMI.5G Standard—I00mW/cm²) | I Sun | Up to 2 Suns | I Sun |
| Lamp Power (W) | 150 | 300 | 300 |
| Power Supply Model | 601-150 | 601-300 | 601-300 |
| Dimensions (L × W × H) (mm) | 940 × 280 × 610 | | |
| Weight (kg) | 10 | | |
| Power Supply Input | 110-115V/60 Hz or 220-240V/ 50Hz | | |
| Output Power (W) | 105-150 | 210-300 | 210-350 |
| Operating Current (A) | 8-12 | 14-20 | 14-20 |
| Stability / Ripple / Regulation | <2% current variation for 5V line charge | | |

^{*} Range without filter.



[†] Standard system meets ASTM E927. For IEC 60904-9, and JIS-C8912 compliance please ask a Sciencetech technical representative for options

3. Configuration—Wavelength Control



Solar simulator spectrum compared with ASTM AMI.5G solar spectrum

Sciencetech's SL series solar simulators include a two-position filter holder, with up to four filter positions available as an option. These can hold a range of filters in Sciencetech's standard filter holder.

The most popular options are AM filters; however, a range of other filter options are available.

| Model | Description |
|----------|--|
| 160-8023 | Air Mass AM1.5G Filter for SF/SLB Series Solar (Standard Range) |
| 160-8025 | Air Mass AM1.5D Filter for SF/SLB Series Solar (Standard Range) |



Browse Solar Filters



Browse all
Filtering Options



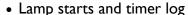
3. Configuration—Power Supply

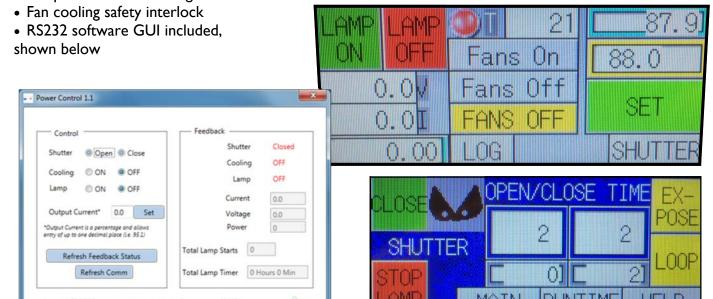


Sciencetech's 601 – series power supplies are the included power supplies for use with Sciencetech's SL-WS solar simulators

Standard features included with Sciencetech's 601 – series power supplies:

- Touchscreen interface
- Shutter and exposure control (if electronic shutter is supplied*)
- Single connection for lamp power, cooling, and communication





Optional Upgrades:

To be added to sales order as optional upgrades

- Temperature monitor
- Optical feedback
- Auto lamp starting



SCIENCETECH

4. Accessories

The SL series is and excellent complete benchtop system for solar simulation. Additional accessories are available to suit more specific applications.

| Model | Description |
|------------------------------|---|
| SSIVT-20C (175-9103) | 20W IV Tester for Continuous Solar Simulators |
| SSIVT-REF (125-9007) | Calibrated Reference Detector for Power Level Monitoring |
| SOL-METER (125-9011) | Digital Power Meter For Use With Reference Detector or Cell |
| SOL-METER-D (125-9012) | Digital Power Meter With SSIVT-REF Reference Detector |
| SC-LT-Q (590- 0154) | NIST-Certified Reference Cell |
| UV-Glasses-Drk (720-0159) | Dark safety glasses |
| Various | Cell Chucks and Probe Stations (See Cell Chuck Brochure) |
| SL-DARK | The SL-DARK provides an enclosure around the sample area of the SL model workstation solar simulator. A light tight door on the front of the enclosure allows for samples to be installed. The rear of the dark chamber has a port for cable management into and out of the dark enclosure. |



SOL-METER Digital Power Meter With SC-LT-Q NIST-Certified Reference Cell



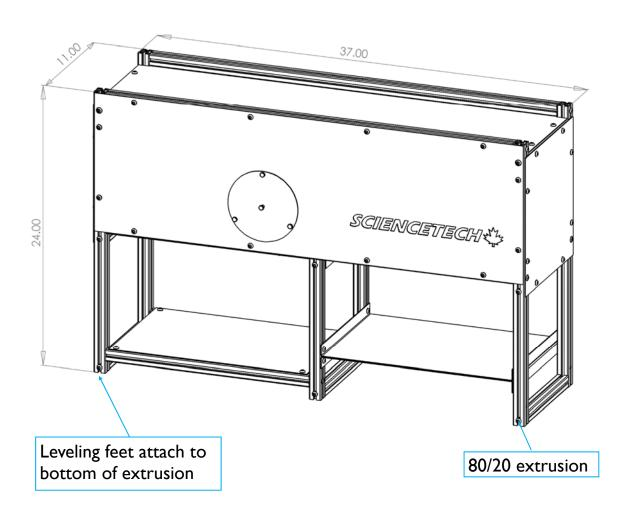
SOL-METER-D Digital Power Meter With Reference Detector

Contact a Sciencetech Technical Sales Representative for information on these accessories or to discuss your custom requirements!

- Cold mirrors for beam turning assembly
- Replacement lamps



5. Dimensions



| OVERALL L x W x H (mm) | 940 × 280 × 610 |
|------------------------|---|
| WEIGHT (kg) | 10 kg |
| MOUNTING OPTIONS | 1/4-20 stud leveling feet 1" 80/20 extrusion |

